

# **Product Specification**

Name	PACK Wall-Mounted Parts		
Product Model	C300		
Date	2020-06-10		

UZ		Cli	ent
Drafted	Approved	Confirmed	Approved

Shenzhen UZ Energy Limited

Address: 15/F, Tower 3, Excellence City, No.128, Zhongkang Rd., Shenzhen, China

Tel: 86-755-83128098 Mail: marketing@uzenergy.com Web: http://www.uzenergy.com



	Product Name	Product Number	C300
	PACK Wall Maymtad	Effective Date	2020-06-10
SHENZHEN UZ ENERGY LIMITED	Wall-Mounted Parts	Version	V1.0

# Content

. Scope	
. Technical parameters	3
. Holder Structure	
Transportation and Storage	7
4.1 Transportation	7
4.2 Storage	7
Attention and Statements	7
5.1 Precautions	7
5.2 Declaration	7



	Product Name	Product Number	C300
	PACK	Effective Date	2020-06-10
SHENZHEN UZ ENERGY LIMITED	Wall-Mounted Parts	Version	V1.0

## 1. Scope

This document is a specification, as an input file for the design and development of the Parts, and as a standard for acceptance of Parts.

#### 2. **Technical parameters**

Key parameters are listed below

Front Cover:

NO.	Key Item	Specification	Remark
3.1	Material	SGCC Steel, 1.2mm Thickness	
3.2	Surface	Paint, White ,Fine sand grain	
3.3	Weight	~1.5Kg	Refer to actual measurements
		W: 443mm	
3.4	Dimension	D: 48.2mm	
		H: 548mm	

#### Side Hanger:

NO.	Key Item	Specification	Remark
3.1	Material	SGCC Steel, 1.5mm Thickness	
3.2	Surface	Paint, black (color No. RAL9011)	
3.3	Weight	~1.2Kg	Refer to actual measurements
		W: 91mm	
3.4	Dimension	D: 46.5mm	
		H: 510mm	

#### Base:

NO.	Key Item	Specification	Remark
3.1	Material	SGCC Steel, 1.5mm Thickness	
3.2	Surface	Paint, black (color No. RAL9011)	
3.3	Weight	~1.5Kg	Refer to actual
5.5	weight	~1.5Kg	measurements
		W: 368mm	
3.4	Dimension	D: 17mm	
		H: 320mm	

	Product Name	Product Number	C300
	PACK	Effective Date	2020-06-10
SHENZHEN UZ ENERGY LIMITED	Wall-Mounted Parts	Version	V1.0

#### 3. Structure

The appearance design of the Front Cover is as follows:



Figure 1, Front Cover Appearance Diagram

The appearance design of the Side hangers is as follows:



Figure 2、Side Hangers Appearance Diagram(2pcs/set)

When Pack Wall-Mounted, The front-panel and side hanger are fixed with M4 screws with the battery box, Then fix the back panel on the wall with explosive screws, hang the battery box on the back panel through

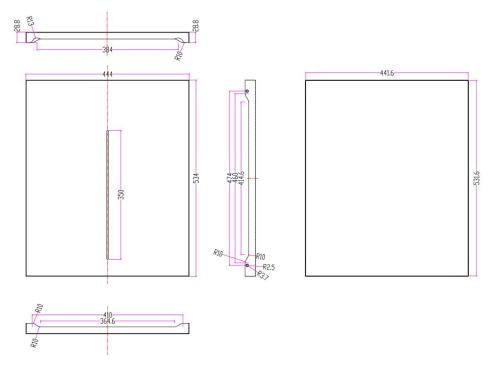
	Product Name	Product Number	C300
SHENZHEN UZ ENERGY LIMITED	PACK	Effective Date	2020-06-10
	Wall-Mounted Parts	Version	V1.0

side hanger, and fix the back panel with M6 screws on both sides. The appearance design as follows:



Figure 3、 The vertical installation Parts Appearance Diagram

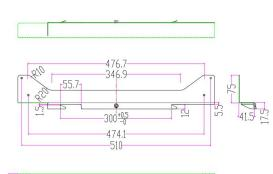
The Wall-Mounted installation Parts Size Chart:





	Product Name	Product Number	C300
SHENZHEN UZ ENERGY LIMITED	PACK	Effective Date	2020-06-10
	Wall-Mounted Parts	Version	V1.0

Figure 4, Front Cover Size Chart





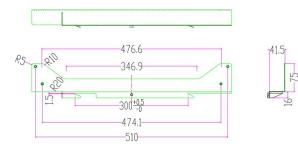
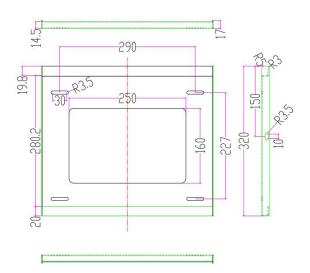






Figure 5, Hanger Size Chart



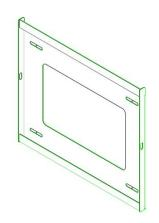


Figure 6、Base Size Chart



SHENZHEN UZ ENERGY LIMITED

#### 4. Transportation and Storage

#### 4.1 Transportation

During transportation, it should be protected from severe vibration, shock, sun and rain, and should not be inverted to ensure that short circuits will not occur. During the loading and unloading process, it should be handled gently to prevent falling, rolling, heavy pressure and inverted.

#### 4.2 Storage

Product storage requirements are as follows:

• Product storage place should be rain, moisture, sun protection measures.

### 5. Attention and Statements

#### 5.1 Precautions

This product must comply with the operating instructions, and any installation, maintenance and use of this product must strictly comply with the relevant safety regulations.

• The installation and maintenance of the products must be operated by professional technicians,

and the relevant safety regulations must be strictly observed

#### 5.2 Declaration

The right to interpret this specification belongs to Shenzhen UZ Energy Limited.